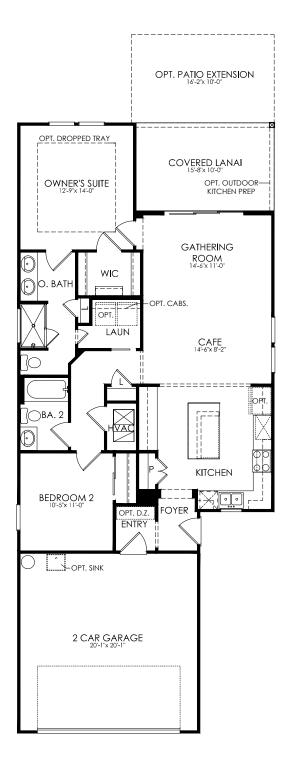


## Alpine



## First Floor

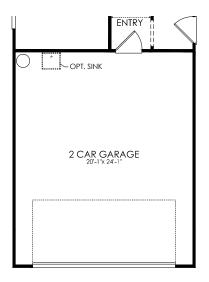


Floor plans, Elevations and Options will vary from Community to Community and may not reflect current changes. Dimensions shown are approximate. (c) Copyright 2019 Pulte Homes, Inc.

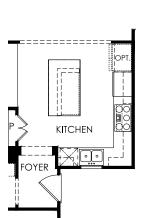
WIDTH 29'-1" DEPTH 69'-2" SQ FTG 1,222-1,379 SF

## Alpine

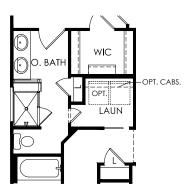




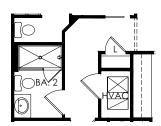
4' Garage Extension



Kitchen Layout 4



Owner's Bath 2



Shower @ Bath 2



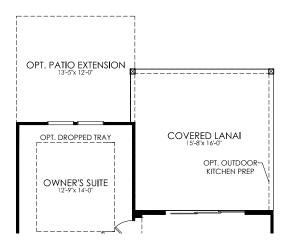
Options

Floor plans, Elevations and Options will vary from Community to Community and may not reflect current changes. Dimensions shown are approximate.

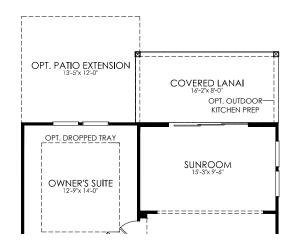
(c) Copyright 2019 Pulte Homes, Inc.



## Alpine



Covered Lanai Extension



Sunroom
Adds 157 SF

**Options** 



Floor plans, Elevations and Options will vary from Community to Community and may not reflect current changes. Dimensions shown are approximate. (c) Copyright 2019 Pulte Homes, Inc.

WIDTH 29'-1" DEPTH 69'-2" SQ FTG 1,222-1,379 SF